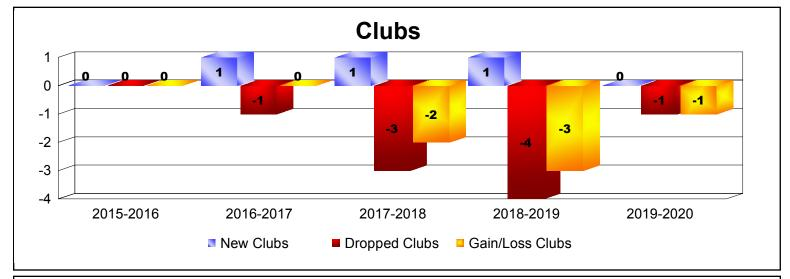
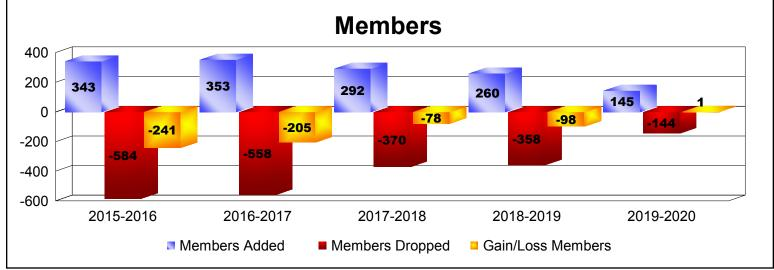
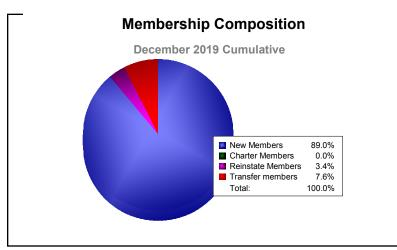
District 333 C

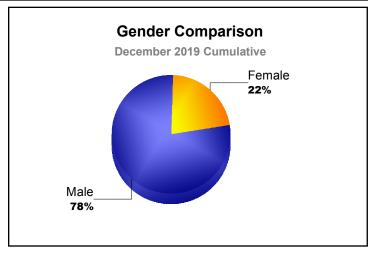
As of December 2019 Cumulative

Year	New Clubs	Dropped Clubs	Gain/ Loss Clubs	New Members	Charter Members	Reinstate Members	Transfer Members	Total Member Added	Total Members Dropped	Gain/ Loss Members
2015-2016	0	0	0	327	0	11	5	343	-584	-241
2016-2017	1	-1	0	309	25	12	7	353	-558	-205
2017-2018	1	-3	-2	255	28	5	4	292	-370	-78
2018-2019	1	-4	-3	214	25	6	15	260	-358	-98
2019-2020	0	-1	-1	129	0	5	11	145	-144	1
Average	1	-2	-1	247	16	8	8	279	-403	-124









MBR0065 Page 1 of 1 1/6/2020 4:33:25AM